LINDEN GROVE

High-Rise Modular

Developer	Blue Sea Development Company Gilbane Development Company
Service Provider	Jewish Association Serving the Aging [JASA]
Public Partners	NYC Housing Authority NYC Housing Preservation and Development NYC Housing Development Corporation NYSERDA
Architect	Chris Benedict, R.A.
Structural Engineer	Murray Engineering
Energy Consultant	Steven Winter Associates
Financial Partners	T.D. Bank Raymond James



Туре	Affordable Senior Housing
Height	13-stories
Units	153 (30% formerly homeless set aside)
Area	100,000 gsf
Construction	Volumetric Modular
Certifications	Target: PHIUS+ 2021, LEED Platinum, Energy Star, NGBS, Fitwel
Completion Target	Spring 2024



Overall **CONSTRUCTION PERIOD**









Bottom Line POTENTIAL SAVINGS

\$450K per month X 10_{months} = \$4.5M = \$45/sf

Construction Interest Annual LC Fee General Conditions Site Safety Manager Crane Rental

Modular **DESIGN**

- Layout Efficiency
- UL vs Proprietary System
- Column vs. Bearing Wall
- Façade Type
- Module Dimensions
- Connection Details
- Waterproofing Strategy
- Mechanical penetrations
- Design Preparedness



			-h	1		ren		
	n l	r. le	ž.				1. 11.71	
	10		A.	<u>aa</u>		88		T
	1	100		13	E	DO	11	10
	4.	110			. [E]			
						199	82	
					11		ED.	
					11			
32					39.	33		
	.[.].:	33			DELV			
					<u>I</u> E			
				30	E		ET.	DE
						00	1.	
								\cap
			TE	NUE				

MODULE LEGEND		
	X1	STUDIO + CORRIDOR
	X2	1BDRM [paired with X1]

Modular MANUFACTURING

and the lot of the second


• Who will build it?

Saula to and a contraction

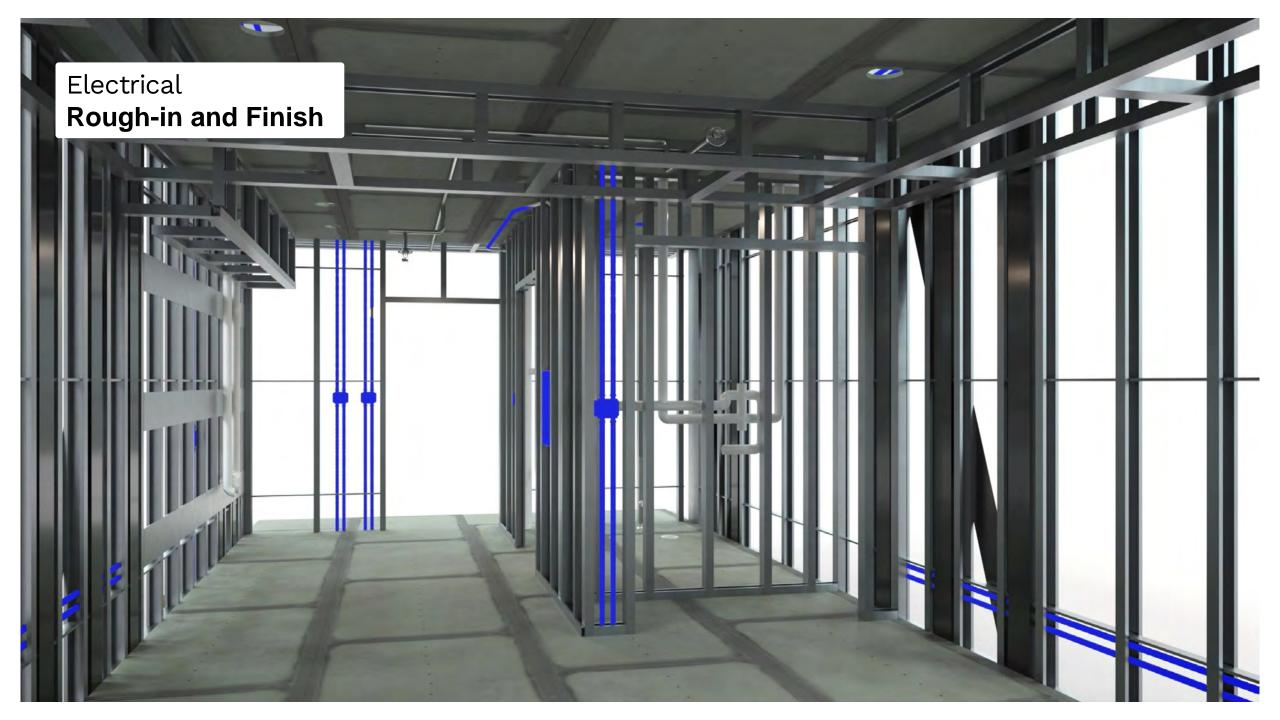
- Factory Location
- What type of Manufacturing system?
- Factory Pipeline
- Subcontractor Dependence
- Bonding Capacity

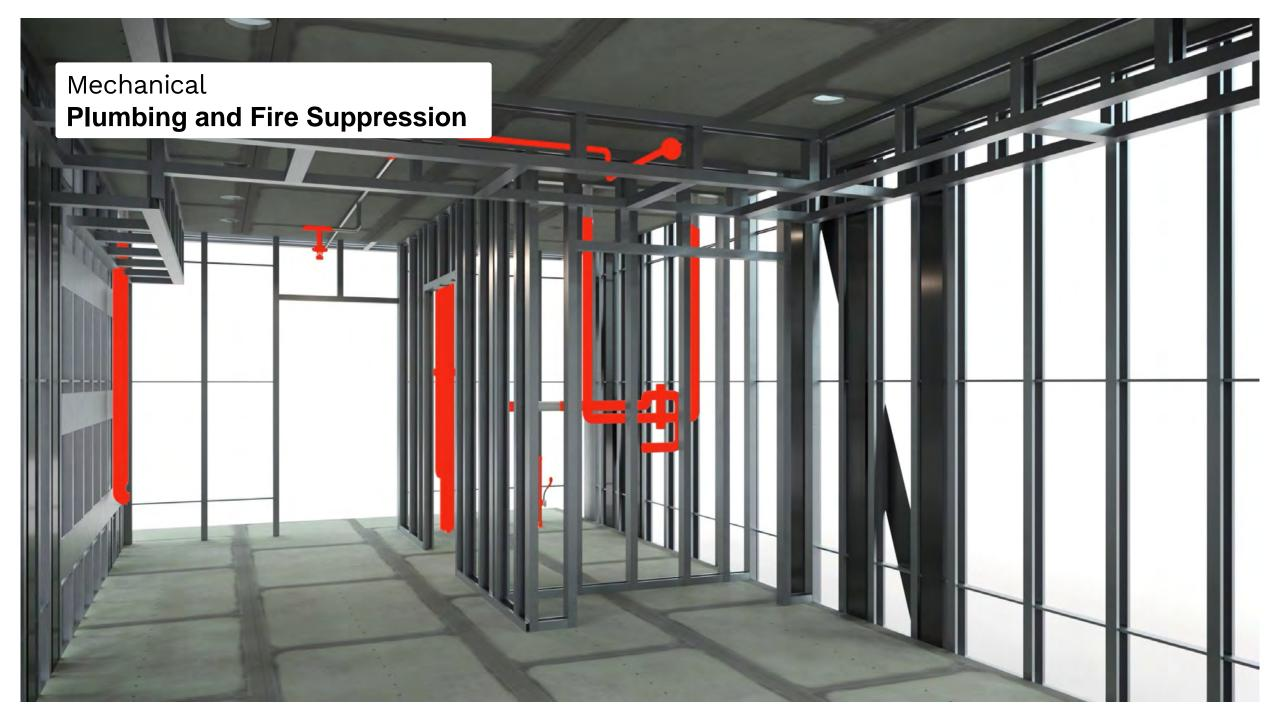
9

Modular ASSEMBLY














Air Tightness BLOWER DOOR TEST RESULTS

HIL IN

0.3cfm50/sf

Requirement Passive House LEED Energy Star

•

0.15cfm50/sf




Modular FABRICATION START

Proposed At Closing

Actual 6 months after Closing

Best Case
At Closing




Layout **TYPICAL**





One Bedroom

Studio









Modular Transportation & Staging






Modular **ERECTION PERIOD**

Proposed 3 months

nifi

Actual **3 months**

Best Case 12 days



	PRECAST	MODULAR
Component Pieces	2,000+	300+
Truck Loads	1,000+	150+
Crane Picks	1,000+	350+

Lessons LEARNED

- 1. Minimize price uncertainty and financial risk: 100% CDs and Specifications needed minimum of two months prior to closing to allow for bid leveling and final pricing (reducing potential change orders)
- 2. Fabrication Mobilization: Begin fabrication as soon as possible to ensure a sufficient stockpile for continuous erection of modules. Module stockpile size must be matched to fabrication and erection speed.
- 3. Erection Speed: Base Fabrication timeline off need for at least 8-10 modules per day
- 4. **Erection Speed:** Plan for some extended workdays/Saturdays to minimize possible weather-related delays
- 5. **Design for Erection Speed:** Minimize welded connections between modules
- 6. Erection Speed: Lost opportunity for 12 erection days [Mondays] during 3 months erection due to NYC transportation limitations that prohibit crossing bridges with oversized loads on Sunday night. Look at additional staging area in Brooklyn to add Mondays as an erection day, but also would add expense due to double handling of the module trailer.
- 7. **Schedule:** Include storm and sanitary rough-in riser piping to modules to further reduce field work, material deliveries, etc.
- 8. **Design:** Include fire rated waterproof membrane on modules from factory, change to bolted connections where possible, design corridors as separate modules with HVAC, electric, sprinkler and plumbing lines incorporated, design with precast or steel frame building cores





jacob.bluestone@blueseadev.com

