## **BUILDINGENERGY BOSTON**

### Planning for Carbon Neutrality: Preparing Affordable Housing for an Equitable Transition

Eduardo Ramos (New Ecology) Rebecca Ansolabehere (New Ecology) Lauren Baumann (New Ecology)

Curated by Shari Rauls (SWA) and Mark Schow (Elevated Design)

Northeast Sustainable Energy Association (NESEA) February 28, 2022



#### Who We Are

As a mission-driven nonprofit, New Ecology works nationally to bring the benefits of sustainable development to the community level, with a concerted emphasis on underserved populations.

We seek to make the built environment more efficient, healthy, durable, and resilient.

# **LISC BOSTON**





#### **Comprehensive Energy Audit Matching Grant Application**

Application Deadline: Rolling (likely available through December 2023)



#### A Rapidly Changing Landscape


Senate Bill 9 - An Act Creating a Next Generation Roadmap for Massachusetts Climate Policy








### Nonantum Village Place and New Franklin Park



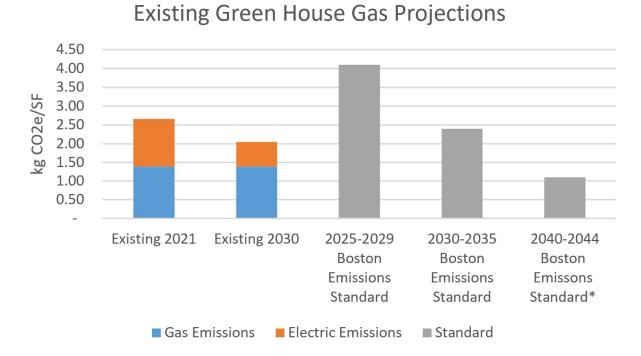








#### Current Performance Overview



CO2e/kWh based on NREL and Cambrium's energy grid "Standard Scenarios" viewer for electric energy in Massachusetts: https://cambium.nrel.gov/?project=c3fec8d8-6243-4a8a-9bff-66af71889958

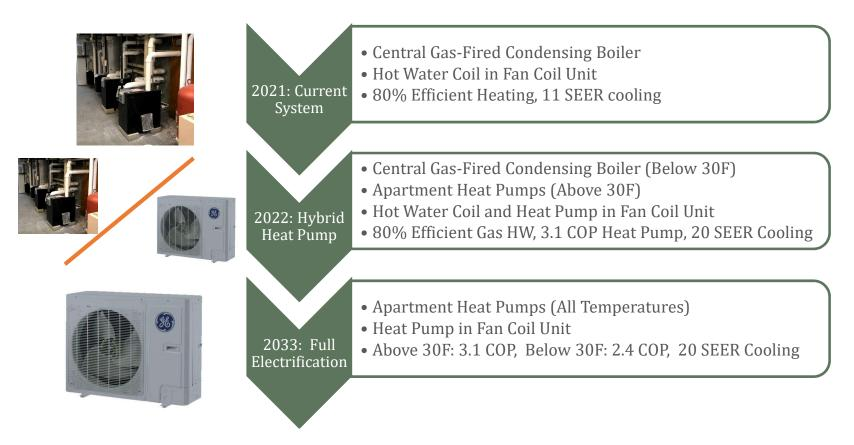
#### Proposed Capital Project

- Replace roof add R-50 insulation
- Replace apartment condensing units/ fan coils with hybrid system:
  - heat pump/ hot water coil feeding new fan coils
  - controlled by 2-stage thermostat
  - switches to existing high efficiency gas boilers when temperature drops below 30F (~27% of heating)
- Replace gas fired RTU's w/ heat pump RTU's





### Apartment Heating and Cooling Timeline

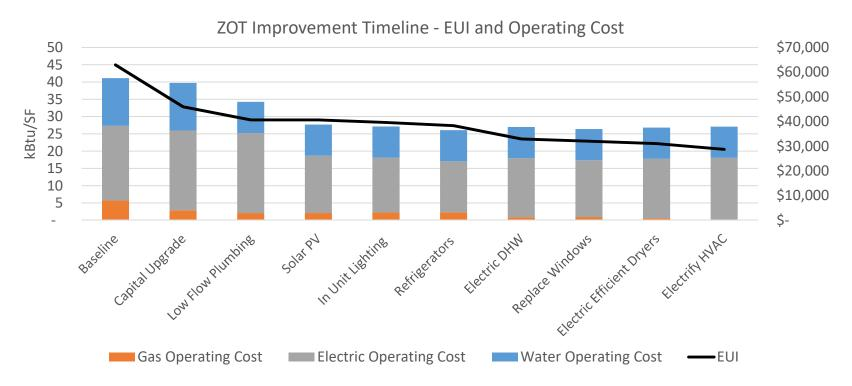


#### **Over Time Measures**

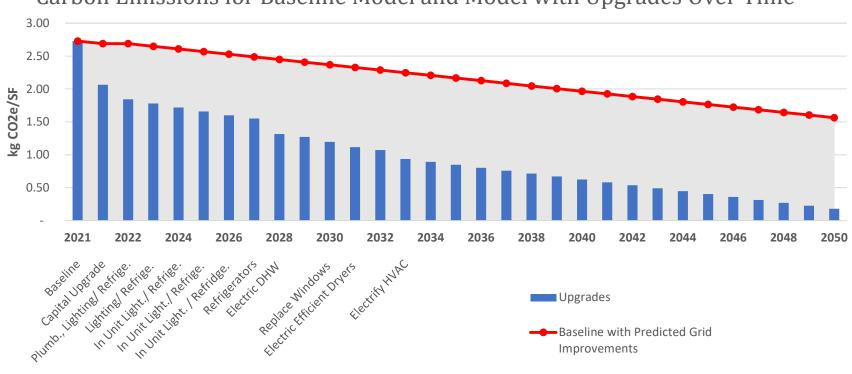
- In-Unit LED Lighting
- Low-Flow Plumbing Fixtures
- Energy Star Refrigerators and Dryers
- Window Replacement
- Solar PV
- Electrify HVAC (remove boilers)
- Heat Pump Domestic Hot Water Heater



#### **Economic and Energy Overview**



The graph above shows the cumulative impact on cost and Energy Use Index (EUI) impact with each progressive upgrade.



Carbon Emissions for Baseline Model and Model with Upgrades Over Time

Using NREL's Massachusetts electric grid carbon emissions projections between now and 2050, the graph above shows the passive carbon savings from the greening of the energy grid if no upgrades are performed (red line) and the savings if the upgrades noted are performed in tandem with the greening of the electric grid (blue bars).

#### New Franklin Park



**Type 1 – Large Masonry** building with square footage above 35,000 sf.



**Type 2 – Small Masonry** building with square footage below 25,000 sf.



**Type 3 – Wood Frame** Wood Frame Building

### New Franklin Park

Heating Boilers



Water Heaters



Window AC units



Baths Exhaust fans



### Buildings reporting to BERDO

#### BERDO's emission standards

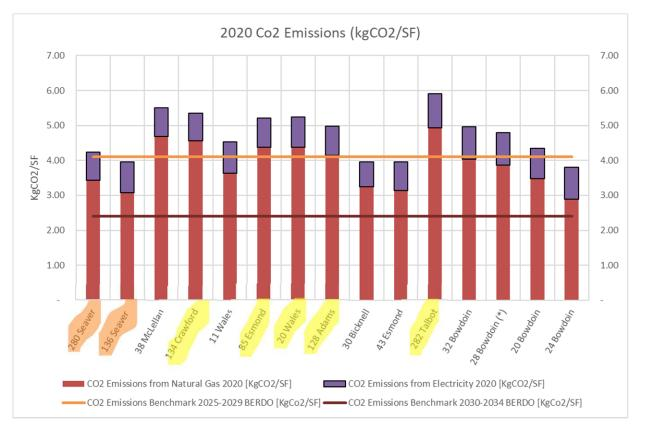
Building use	Emissions standards (kgCO <sub>2</sub> e/SF/yr.)					
	2025-2029	2030-2034	2035-2039	2040-2044	2045-2049	2050-
Assembly	7.8	4.6	3.3	2.1	1.1	0
College/ University	10.2	5.3	3.8	2.5	1.2	0
Education	3.9	2.4	1.8	1.2	0.6	0
Food Sales & Service	17.4	10.9	8.0	5.4	2.7	0
<u>Healthcare</u>	15.4	10.0	7.4	4.9	2.4	0
Lodging	5.8	3.7	2.7	1.8	0.9	0
Manufacturing/ Industrial	23.9	15.3	10.9	6.7	3.2	0
Multifamily housing	4.1	2.4	1.8	1.1	0.6	0
Office	5.3	3.2	2.4	1.6	0.8	0
Retail	7.1	3.4	2.4	1.5	0.7	0
Services	7.5	4.5	3.3	2.2	1.1	0
<u>Storage</u>	5.4	2.8	1.8	1.0	0.4	0
Technology/Science	19.2	11.1	7.8	5.1	2.5	0

*Note: There is an Alternative Compliance Payment (\$234 per Metric Ton)* 

Building Type	Building Address	Gross Square Foot	Units	
Type 1 – Large Masonry	280-296 Seaver St	40,618	<mark>29</mark>	
	132-140 Seaver St	47,246	<mark>39</mark>	
Type 2 - Small Masonry	38-40 McLellan St	14,112	10	
	134-140 Crawford St	<mark>23,384</mark>	<mark>16</mark>	
	11-11A Wales Sf	15,656	11	
	<mark>85 Esmond St</mark>	20,172	22	
	<mark>20 Wales St</mark>	20,072	<mark>22</mark>	
	<mark>128-136 Adams St</mark>	<mark>16,068</mark>	<mark>15</mark>	
	30-32 Bicknell St	11,742	6	
	41-43 Esmond St	13,632	10	
	282-292 Talbot Ave	<mark>19,992</mark>	<mark>20</mark>	
Type 3 - Wood Frame	32 Bowdoin Ave	7,244	5	
	28 Bowdoin Ave	7,284	5	
	20 Bowdoin Ave	7,256	5	
	24 Bowdoin Ave	7,404	5	

Note: Buildings highlighted have been or will be reporting to BERDO.

#### CO2 Emissions in the Portfolio



#### **Proposed Capital Project**

- New weather stripping in exterior doors
- In-Apartment air sealing
- New Exhaust fan in bathrooms with booster mode.
- New windows (in **1** building)
- Roof (in 1 building)
- Gas-fired Condensing boilers and water heaters (Funded by the LEAN program in 5 buildings).
- DHW electrification (in 5 Buildings)





An air gap between the flooring and wall sheetrock behind the Baseboards heaters in unit 20 at 28 Bowdoin Ave



Air leakage in the Entry door of the apartments





#### Proposed Capital Project– Pilot Projects

Full electrification of 2 buildings.

- Injected Cavity Insulation in Exterior walls
- VRF system (3.0 COP)
- Heat pump water heaters (2.5 COP)
- Solar PV system
- Electric Ranges and Dryers



 $\leftrightarrow$ 

#### Goals:

\* Evaluate the economic and carbon emission impact of implementing all measures at once versus over time.

#### **Over Time Measures**

To be completed by 2050

- Injected cavity insulation/Exterior Wall
  Insulation at all Exterior Walls
- Heat Pump water heaters (2.5 COP average)
- Solar PV System
- VRF System (3.0 COP average)
- Electric Ranges and Dryers



**Over Time Measures - Thought Process** 

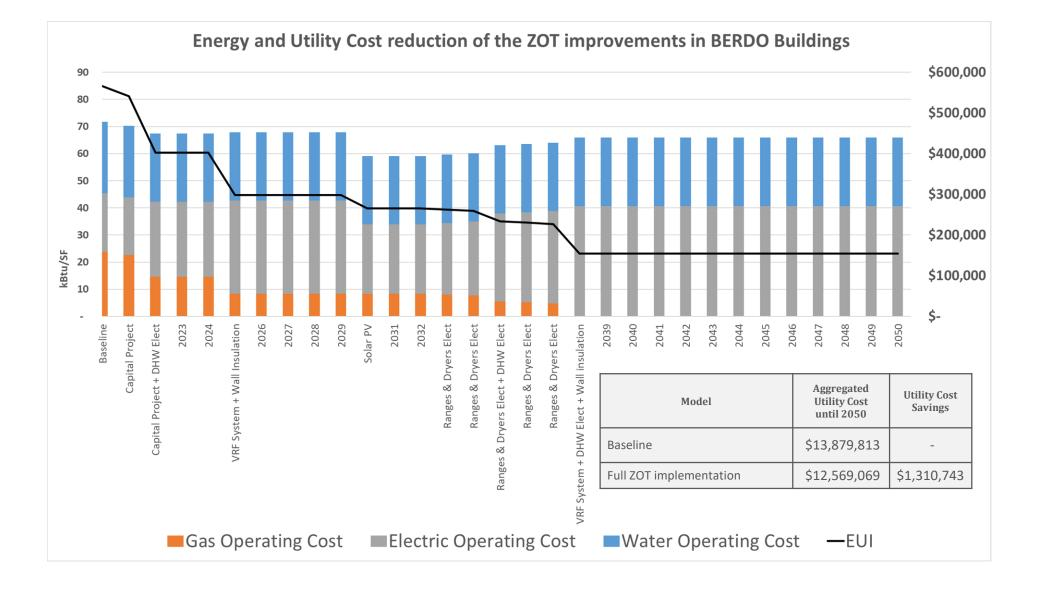
**1**. End of the useful life of equipment (3 groups

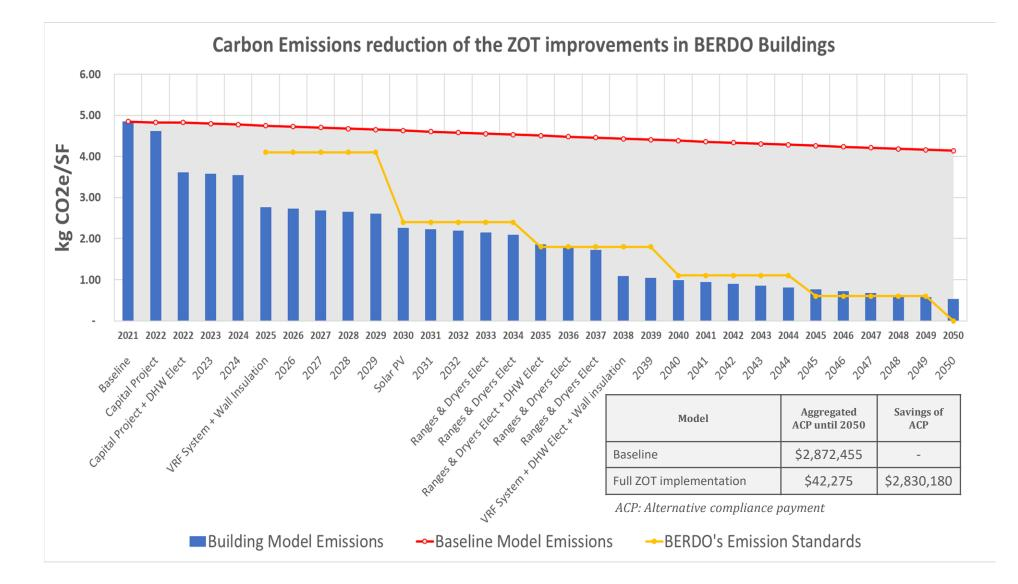
of buildings with different timeframes)

- 2. Utility Cost.
- 3. BERDO Emission requirements and

alternative compliance payment.







### Findings/Thoughts

- Financial Reorientation From cost savings to cost increase mitigation
  - Spark Rate implications
  - Solar integration critical to cost and carbon mitigation
  - Green underwriting programs?
- Electrification Typically at least 5 years out for projects that are not comprehensive rehabilitations.
  - Different technology and incentives likely at play
- Are the compliance payments enough to drive decarbonization at scale?
- "Living Plans" Lots of assumptions made that will change, but provides a framework/road map that can be updated

#### Thank You!

#### Lauren Baumann

Vice President baumann@newecology.org 617-557-1700 x7023

#### Rebecca Ansolabehere Energy Engineer

ansolabehere@newecology.org 617-557-1700 x7088

#### **Eduardo Ramos**

Energy Engineer ramos@newecology.org 617-557-1700 x7044

#### www.newecology.org