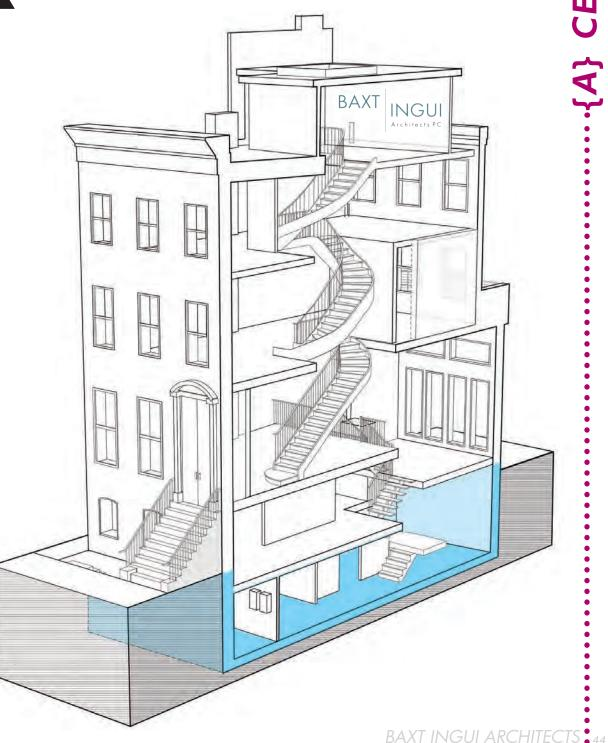





- Moisture protection: It is assumed moisture will infiltrate existing foundations. Mitigate this with a 15mm vapor barrier.
- The cellar slab + connections to the party walls are at the bottom of the envelope.
- The cellar detailing is a large and complex task. There are two issues to consider:
 - 1. Proper waterproofing
 - 2. Continuation of the air seal
- The end result is a finely coordinated and durable system, only possible in this collaborative environment.

**NOTE: due to fresh air requirements in the mechanical room, it is treated as "outside" the envelope. This presents special considerations for how utilities penetrate into conditioned space.







ISSUE:

Typical construction consists of minimal to no vapor barrier.

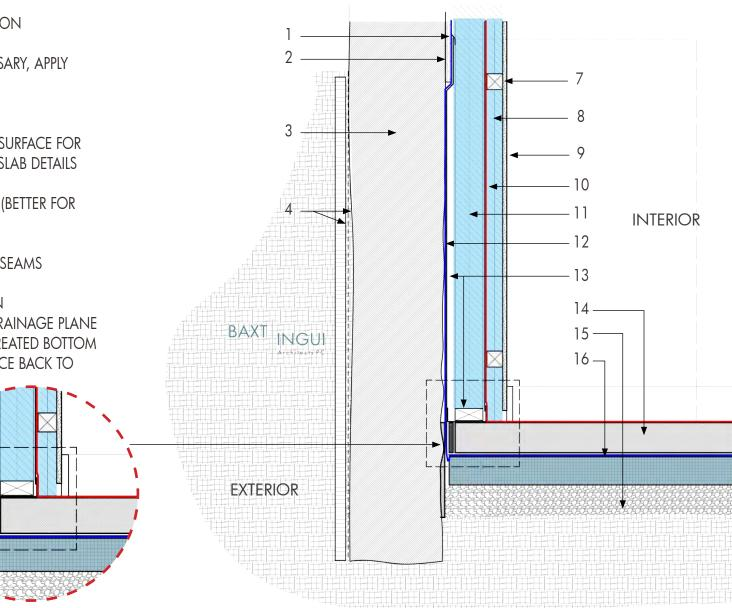
SOLUTION:

Install a stego wrap (vapor barrier) or similar and rigid insulation below slab. It's simply better construction + drier usable space.

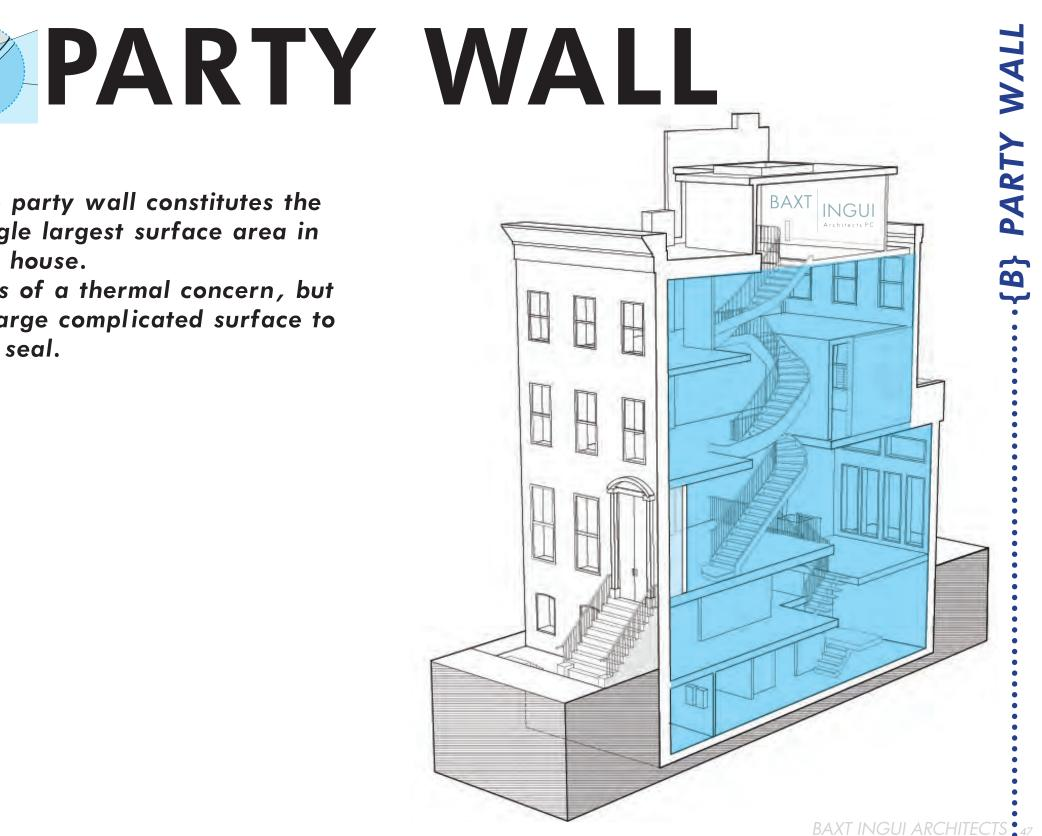
· CELLAR

GENERIC PRODUCTS

- 1. TERMINATION BAR LOCATED ABOVE GRADE ON FOUNDATION WALL
- 2. AT EXISTING FOUNDATION WALLS, IF NECESSARY, APPLY PLYWOOD NAILER AT TERM. BAR LOCATIONS
- 3. EXISTING FOUNDATION
- 4. BITHUTHENE W/ DRAINAGE MAT (OR EQ.)
- 5. PARGE EXISTING WALL TO CREATE SMOOTH SURFACE FOR PROPER AHEDSION OF INSULATION + NEW SLAB DETAILS
- 6. 2X2 FURRING STRIPS
- 7. UNFACED STONE WOOL IN SERVICE CAVITY (BETTER FOR MOISTURE RESISTANCE)
- 8. (1) LAYER 5/8" GWB
- 9. "INTELLIGENT" VAPOR MEMBRANE. TAPE ALL SEAMS
- 10. 15 MIL. VAPOR BARRIER
- 11. 3 1/2" UNFACED STONE WOOL INSULATION
- 12. '15MM STEGO WRAP' (OR EQ.) TO CLOSE DRAINAGE PLANE
- 13. 3 1/2" ENGINEERED STUDS ON PRESSURE TREATED BOTTOM PLATE WRAPPED IN GRACE AT 24" O.C. BRACE BACK TO MASONRY WALL
- 14. 4" CONCRETE SLAB
- 15. 4" CRUSHED 3/4" STONE
- 16. 4" RIGID INSULATION



SECTION DETAIL AT CELLAR WALL



- The party wall constitutes the single largest surface area in the house.
- Less of a thermal concern, but a large complicated surface to air seal.

------ BETTER SEALED PARTY WALLS





ISSUE:

Over the years masonry walls develop many holes that can carry dust, bugs/vermin, sound, fire + moisture.





SOLUTION: Point, repair or parge masonry & seal w/ Sto Gold or similar. Who wouldnt want a better sealed party wall?